Spec Tech Industrial 203 Vest Ave. Valley Park, MO 63088 Phone: 888 SPECTECH E-mail: sales@spectechind.com www.spectechind.com





The Series 7500 UHS

Ultra High-Speed Programmable Limit Switch



AMETEK®






The 5 microsecond scan time ensures that the controls scheme is not the limiting factor. Nothing else comes close.

CONNECTIVITY

By connecting to the parent machine's network, the Series 7500 becomes a fully integrated part of the process. Now operators can program and tune the unit from the main machine interface. No more having to separately adjust these processes.





VERSATILITY

Resolver input? Quadrature? Neither? The machine can feed the position input to the Series 7500 with either a resolver or an encoder. If the machine has neither, just drop a virtual pulse train into the unit. It works with them all.





Description



The Gemco Series 7500 UHS is the fastest, most feature-rich programmable limit switch (PLS) available. This new addition to the Gemco family of PLS's was designed specifically for the unique requirements of the high speed diaper/napkin and converting industries in mind. In fact, machine builders and diaper and napkin manufacturers worked with our engineers to design a product that meets not only today's requirements, but those of the next generation, higher speed disposables lines as well.

The Series 7500 is a modular PLS with network communication capabilities. Rather than limit this versatile product to one PLC brand or specific backplane, the unit is Dinrail mountable, stand alone, and can be equipped with a network communication module to allow interface with various controllers. ControlNet, Ethernet I/P, PROFIBUS and other industry standard interfaces allow full integration of the PLS with the parent machine.






The Series 7500 incorporates Gemco's patented ULTRA HIGH SPEED technology. Of the unit's 32 total outputs, 16 operate at 5 microsecond scan times and are designed for the highest speed applications like adhesive system control. The remaining 16 outputs are ideal for the numerous lower speed applications that consume valuable I/O and processor time in the PLC.



Description

The Series 7500 comes complete with 8 hardware inputs and 8 software inputs, for a total of 16. Even more impressive is that the inputs can be configured in any of 10 different trigger modes. Standard modes such as reset-to-preset, output enable and remote set-point tuning have been augmented by a host of new features specifically engineered to improve the performance of disposables lines. For example, new 'smart' input modes eliminate the occasional, random triggering of input sensors from throwing off the entire process and causing expensive downtime. Other modes unavailable anywhere else solve many of the most common production problems, including misplaced adhesive patterns.





Input and output grouping further simplifies programming and system operation by combining the I/O into software groups that mirror the actual devices being controlled. Operators and engineers alike find system setup, programming, and troubleshooting are made easier and more logical.

Another huge advantage of the Series 7500 is that it operates with either encoder or resolver input. If your machine module does not have a 1:1 product registration - or if you simply have an encoder signal already available on the machine - the Series 7500 with quadrature input allows the use of incremental pulse trains instead of requiring a resolver input.





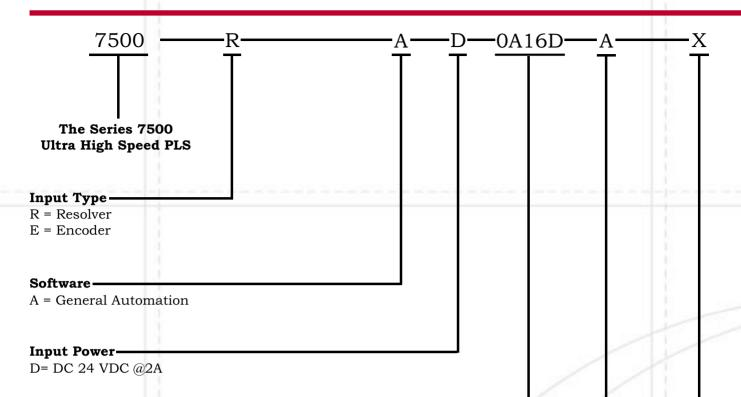
Features & Specifications

- The adhesive applicator Add-On Test function triggers selected outputs exactly as if the line were running. Operators can now confirm the adhesive systems' operation with the line stopped, which is extremely critical with today's recirculating applicators. Only Gemco offers this feature!
- The Input Capture feature saves where the inputs transition every cycle. This allows viewing of critical process information for quality assurance and diagnostic purposes.
- Setpoints can be remotely phased or tuned on the fly, allowing the process to be continually adjusted and eliminating costly downtime.

Specifications Specification Specif		
32 Total		
16 Hard Outputs @ 5 microseconds update		
16 Software Outputs @ 500 microseconds update and transmitted @ NUT (Network Update Time)		
Opto-22 G4 Series, individually fused 5 - 60 VDC @ 3A (50µS), 24 - 280 VAC @ 3A (8.3mS)		
16 Total		
8 High Speed Hardware Inputs, interrupt driven (10 - 30 VDC, 4mA max., optically isolated)		
8 Software Inputs @ NUT (Network Update Time)		
8 Total Each Group has programmable scale factor, offset, position and speed compensation		
10 types, including reset-to-preset, output enablers, remote setpoint tuning, and output forcing modes		
Adhesive applicator add-on-test feature, input capture		
1 Resolver, 14 bits (1 part in 16, 384) Quadrature Encoder, 14 bits (1 part in 16,384) 5 VDC @ 0.2A encoder power supply		
Aux. RS-485, Consult factory for protocol ControlNet; others available, consult factory		
DIN Rail Panel Mount		
IP50 Operating: 32° - 131°F (0° - 55°C) Storage: 0° - 150°F (-17° - 65°C)		
10 - 30 VDC 10 Watts Max. (7.5 Watts Typical)		
8A @ 250 VAC, 8A @ 30 VDC		
1000 Ft. max		
1800 RPM		



Part Numbering



Output Relays (16 Maximum)-

D = DC Relay

A = AC Relays

(Insert number of relays followed by letter for type, for example 4A12D = 4 AC relays & 12 DC relays or 0A0D for no relays.)

Communications -

- X = No Communications, must use Remote Operator Interface
- C = ControlNet
- E = Ethernet/IP
- P = PROFIBUS

Options-

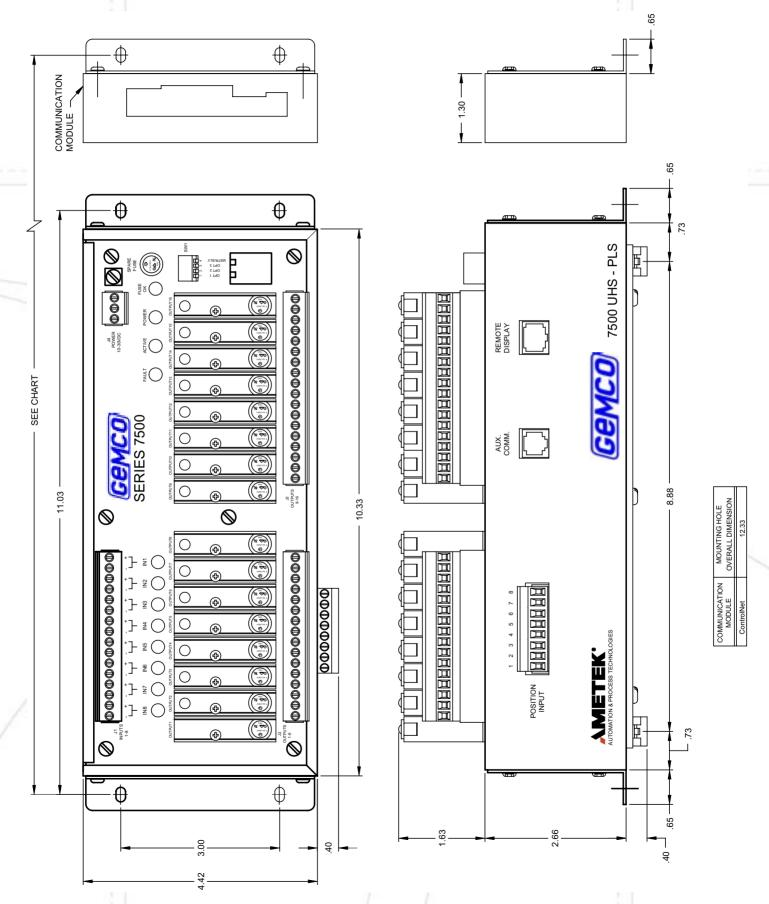
X = No Options

Resolvers		
Part Number	Description	
1986A1XRX	Industrial Duty Foot Mount Resolver	
1986F1XRX	Industrial Duty Block Mount Resolver	
· ·	els available. See Series talog, part number Z4.	

Resolver Cables		
Part Number	Description	
SD0534300L15	Resolver Cable Straight Connector 15 Ft.	
SD0534400L15	Resolver Cable Right Angle Connector 15 Ft.	
Cable length in feet is	required at the end of the part	

Cable length in feet is required at the end of the part number. Maximum cable length is $1,000\ \text{Ft.}$





GEMCO



1080 North Crooks Road • Clawson, MI 48017 USA 800-635-0289 • 248-435-0700 • 248-435-7540 www.ametekapt.com www.ametek.com

7500.B1R 04/02 • Z149 3M